

Amazing fire presentation and quality construction come together to provide long-lasting warmth and unsurpassed beauty in a traditional hearth setting.

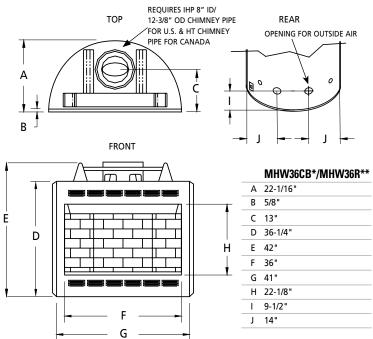
# **FEATURES**


- Exclusive space-saving round back design
- ♣ Full-view 36" opening width
- Factory installed Black Bi-Fold Glass Doors standard
- Durable textured powder coat paint
- Factory installed blower standard (MHW36CB model only)
- Outside Combustion Air Kit standard
- Full length nailing flanges
- Easy access damper control
- Listed for use in HUD and FACTORY BUILT homes
- Approved for use in the U.S. and Canada
- 4 20 Year limited warranty



MHW36R Radiant fireplace model (no blower option) Shown with optional gas logs

#### **STANDARD ACCESSORIES**





**Bi-Fold Glass Doors** 

Trim Finish

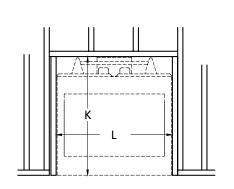


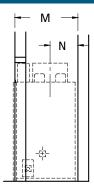
Black (Standard)

### **INTERIOR REFRACTORY PANEL**



# **FLAT WALL FRAMING SPECIFICATIONS**





#### MHW36CB/MHW36R

K	42-1/4"	
L	41-3/4"	
М	22-5/8"	
N	10"	

<sup>\*</sup>CB=CIRCULATING BLOWER \*\*R=RADIANT (NO BLOWER)

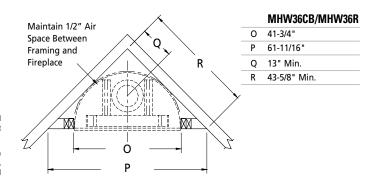
#### **IMPORTANT NOTES**

As with any heating appliance, fireplace or stove, this appliance is extremely hot during operation. Read and understand all operating instructions before using this appliance. For further information, consult your dealer.

Local conditions, such as elevation, wind, vent configuration and choice of fuel will affect overall appearance of the fire and heating performance. Performance can also vary with home design and insulation, climate, condition and type of fuel used, appliance location, burn rate, accessories chosen, chimney installation and how the anniance is operated.

Diagrams, illustrations and photographs are not to scale—consult installation instructions. Product designs, materials, dimensions, specifications, colors and prices are subject to change or discontinuance without notice.

#### **CORNER FRAMING SPECIFICATIONS**





© 2014 Innovative Hearth Products



